
THE PRODUCT COMPENDIUM





Torasen[™]

They have multiple product ranges within Torasen's portfolio, each offers its own individual style that complement each other to create an extensive range of collections to choose from. Whatever your project, whatever your style and whatever your need, you'll find the solution within this portfolio.

TO EMPOWER ORGANISATIONS TO CREATE BRILLIANT WORKING ENVIRONMENTS THROUGH SMARTER DESIGN.

CONTENTS

TASK SEATING Pages 208 – 223

MULTI-PURPOSE SEATING Pages 224 – 231

> SOFT SEATING Pages 232 – 235

COLLECTIONS Pages 236 - 239

DESKING & TABLES Pages 240 – 247

> STORAGE Pages 248 – 253



COMPENDIUM

ZEUS

Zeus is a contemporary task seating range, delivering a fresh aesthetic with a stylish mesh back available in a range of colours to suit modern office environments.



The range







No arms **ZU704** - Synchronised mechanism

Height adjustable arms ZU704HA - Synchronised mechanism ZU704FDA - Synchronised mechanism







No arms with headrest ZU714 - Synchronised mechanism

Height adjustable arms with headrest Fold down arm: ZU714HA - Synchronised mechanism ZU714FDA - Sy

Fold down arms with headrest ZU714FDA - Synchronised mechanism

210

METEOR

With a contemporary angular appearance, Meteor is a stylish new addition to our seating portfolio, designed for all day comfort.

Meteor is a hardworking, versatile task chair delivering simple functionality with multiple mechanism and arm options available.



The range





No arms M300 - Standard mechanism

Height adjustable arms M300HA - Standard mechanism Fold down arms M300FDA - Standard mechanism



Guaranteed to provide a contemporary feel to any office environment, Meteor Mesh delivers the same high performance as the Meteor range.

The addition of a breathable mesh back, available in a variety of colour choices, creates a clean and modern styling that enables users to stay comfortable throughout the day and discourages fatigue.



The range





Height adjustable arms M500HA - Standard mechanism



Fold down arms M500FDA - Standard mechanism

No arms M500 - Standard mechanism

MERCURY

Mercury operator chairs feature a contoured seat and backrest. Their comprehensive suite of functional controls and options provide comfort and support during prolonged periods of seated work.



The range









No arms Medium back **M20** - Standard mechanism

Height adjustable arms Medium back **M20HA** - Standard mechanism

No arms High back **M60** - Standard mechanism

Fixed arms Medium back **M20A** - Standard mechanism

Fixed arms High back **M60A** - Standard mechanism





Height adjustable arms High back **M60HA** - Standard mechanism



Draughtsman chair Medium back **M20D** - Standard mechanism

MERCURY MESH

The addition of a stylish, height adjustable mesh back to our successful Mercury family gives a modern, fresh aesthetic to the range.

Mercury Mesh is available as a task chair and cantilever visitor chair, both with a choice of arms, mechanisms and frame finishes.



The range







No arms M100 - Standard mechanism

Fixed arms M100A - Standard mechanism

Height adjustable arms M100HA - Standard mechanism





Visitors Chair M100V - No Arms

Visitors Chair M100VA - Fixed Arms



MERCURY XL

Mercury XL task chairs are built with contoured seats and backrests to provide high levels of comfort and support during prolonged seated periods. Mercury XL is easy to adjust and includes a one touch back height adjustment and options including backrest heights, tilt actions and arm options.



The range





No arms High back, larger seat width **M60XL** - Standard mechanism

 Fixed arms
 Height adjustable arms

 High back, larger seat width
 High back, larger seat width

 M60XLA - Standard mechanism
 M60XLHA - Standard mechanism



Opus Xtra task chair range offers contoured seat and back cushions to provide excellent ergonomic comfort. Opus Xtra features seat depth adjustment and adjustable lumbar support, synchronised tilt action with a multi-position back lock, and the option of fully adjustable fold down arms that allows easy access to the workstation.



The range







No arms High back, larger seat width **0X81** - Synchronised mechanism

Height adjustable arms High back, larger seat width **0X81HA** - Synchronised mechanism

Fold down arms High back, larger seat width **OX81FDA** - Synchronised mechanism

COMPENDIUM

Task Seating

PLUTO

Pluto offers a clean linear aesthetic and user friendly adjustments to provide the optimum blend of style and functionality required for the office environment.

The fully upholstered task seating range provides a host of options to choose from including a choice of back height, two arm options and a seat slide to ensure a comfortable sit throughout the working day.



The range



No arms Medium back **PT30** - Standard mechanism

Fixed arms Medium back **PT30A** - Standard mechanism No arms High back **PT70** - Standard mechanism



Draughtsman chair Medium back **PT30D** - Standard mechanism

Height adjustable arms Medium back **PT30HA** - Standard mechanism

Height adjustable arms High back PT70HA - Standard mechanism



Fixed arms High back **PT70A** - Standard mechanism

PLUTO PLUS

Pluto Plus is designed to deal with demanding work environments. A fully synchronised mechanism allows the seat to be frequently and easily reconfigured without compromising comfort.

Available with tilt action and arm options, Pluto Plus can be tailored to meet your exact requirements.



The range







No arms High back **PP80** - Synchronised mechanism Height adjustable arms High back PP80HA - Synchronised mechanism Fold down arms

High back PP80FDA - Synchronised mechanism

216

SOMETHING FOR EVERY BODY.







90Series

100Series



Headrest The addition of an adjustable headrest supports the user in reclined positions, relieving stress within the neck muscles.



Fold Down Arms Fully adjustable fold down arms allow easy access to the workstation.



Inflatable Lumbar & Thorax By using the pneumatic pump the lumbar or thorax can be inflated or deflated as required.



200Series

Seat Slide A sliding seat adapts to different thigh lengths, allowing the user to optimise their own comfort and support.



300Series

AirTech Seat Board A push of the button allows air to flow through the two way valve; this enables the seat to move as you move and moulds to your natural shape.



219

ORTHOPAEDICA

90Series

The **90Series** is the original model of Orthopaedica, built with a contoured seat and backrest; it provides high levels of support during prolonged sitting periods. Orthopaedica can be further enhanced with the addition of optional features including: seat depth adjustment, inflatable lumbar and thoracic supports and a choice of arm options.



The range







Height adjustable arms OC97HA - Independent mechanism Fold down arms OC97FDA - Independent mechanism

ORTHOPAEDICA

100Series

The Orthopaedica 100Series

offers a wider back for a more encompassing sit. The upholstered outer back creates a softer aesthetic and can be specified in two-tone fabric to create a unique look.



The range







No arms OC107 - Independent mechanism

Fold down arms OC107FDA - Independent mechanism Height adjustable arms OC107HA - Independent mechanism

COMPENDIUM





Height adjustable arms OC117HA - Independent mechanism







No arms OC117 - Independent mechanism

Fold down arms OC117FDA - Independent mechanism

ORTHOPAEDICA

200Series

Every individual is unique in their proportions, which is why we developed a range of back heights within the Orthopaedica range. The mid back variation is built with a laminated core; the **200Series** is available with an upholstered outer and inner back.



The range







No arms **0C207** - Independent mechanism

Height adjustable arms OC207HA - Independent mechanism OC207FDA - Independent mechanism

ORTHOPAEDICA

300Series

The expansion of the Orthopaedica range has led to the creation of the ultra high back, to offer the ultimate in support and comfort. Developed with a laminated core structure for additional strength, the **300Series** features a fully upholstered back.



The range







No arms OC307 - Independent mechanism

Height adjustable arms OC307HA - Independent mechanism OC307FDA - Independent mechanism



MINDY

Mindy is a range of simple and functional multi-purpose seating. Minimal in design the collection shares an identical shell structure with the option of an upholstered seat pad.

Mindy can be tailored to almost any space thanks to the variety of base and finish options available.



The range











Side chair 4 Leg frame **MY10** - Non-upholstered Plastic
 Side chair
 Side chair

 Wire frame
 4 Star base

 MY20 - Non-upholstered Plastic
 MY30 Non-upholstered Plastic

Side chair Pyramid base **MY40** - Non-upholstered Plastic



Side chair 5 Star base **MY50** - Non-upholstered Plastic

KYOS

Kyos epitomises the concept that good design does not mean a high cost. With a breathable back and different frame options Kyos is a universal multi-purpose seating range.

Kyos chairs can be stacked up to four high and a trolley can be provided for easy transportation, an optional writing tablet and linking device makes Kyos suitable for educational requirements, conference and meeting rooms.



The range











4 Leg frame No arms KS2 - Plastic back, upholstered seat

Cantilever With arms KS2A - Plastic back, upholstered seat KS5 - Plastic back, upholstered seat

Cantilever With arms KS5A - Plastic back, upholstered seat





4 Leg frame



4 Leg frame With arms KS3A - Fully upholstered

Cantilever No arms **KS6** - Fully upholstered



Cantilever With arms **KS6A** - Fully upholstered

KYOS MESH

Kyos Mesh is a refreshing new addition to the Kyos range. Developed with a collection of breathable mesh back colour options to choose from, two frame options and, available with or without arms.

Kyos Mesh is a versatile chair that can be customised to suit a variety of environments including educational, meeting and hospitality areas.



The range





4 Leg frame

With arms KM8A - Upholstered seat







4 Leg frame No arms KM8 - Upholstered seat

Cantilever frame No arms **KM10** - Upholstered seat Cantilever frame With arms KM10A - Upholstered seat

PILA BEAM

Upholstered

Pila Beam is a versatile seating system with strong design features, comprising of functional simplicity that will fit with confidence into any corporate or public waiting areas, healthcare or learning environments.

Pila Beam is built with a four leg frame and can be customised in a range seating configurations with or without arms and an option of floor fixing legs.



The range



2 Unit seat **PLU-SS** - No arms PLU-ASSA - With arms



3 Unit seat **PLU-SSS** - No arms PLU-ASSSA - With arms



4 Unit seat PLU-SSSS - 4 unit seat PLU-ASSSSA - With arms



Pila is a versatile range of multi-purpose seating with strong design features, comprising both lightweight practicality and functional simplicity that will fit with confidence into any environment.

The writing tablet and linking options make Pila entirely suitable for learning requirements, conference and meeting rooms. Pila can be stacked up to 4 high meaning easy transportation and storage.



The range











4 Leg frame With arms

4 Leg frame No arms **PL1** - Plastic back & seat



4 Leg frame

With arms PL3A - Wood back & seat

4 Leg frame No arms PL3 - Wood back & seat





4 Leg frame No arms **PL4** - Wood back & upholstered seat



PL2A - Plastic back & upholstered seat

4 Leg frame With arms PL4A - Wood back & upholstered seat



COOPER

Cooper is the latest addition to the Torasen multi-purpose seating portfolio. With more time being spent away from the traditional desk, the demand for light work seating has increased.

Cooper provides diversity, without compromising cost, performance or build. It is designed with contoured upholstery and curved lines for added comfort.



The range



Light work chair **CP50** - No arms Light work chair CP50A - With arms Soft Seating

HERBIE

Herbie is a perfect style statement for reception, working environment or breakout area.

Herbie is available with a choice of frames. The sculptured seat and back offers support and comfort.



The range



2 Seat sofa **HRB60** - Wire frame

2 Seat sofa HRB70 - 4 Leg solid Ash frame





Low stool HRB80 - 4 Star base

Low stool HRB90 - Pyramid base

Herbie is a perfect style statement for reception, working environment or breakout area.

Herbie is available with a choice of frames. The sculptured seat and back offers support and comfort.



The range





Lounge chair **HRB20** - Solid Ash 4 leg frame





Lounge chair HRB10 - Wire frame

Lounge chair **HRB30** - 4 Star base

Lounge chair HRB40 - Pyramid base



CLARA

Clara is a stylish mid lounge chair designed to provide comfort and style for contemporary cafe, corporate and breakout areas. Clara offers a choice of frame to suit any environment.



The range









Side chair CLR10 - 4 Leg frame

Side chair CLR20 - 4 Leg frame on castors Side chair **CLR30** - 4 Star base Side chair **CLR40** - Pyramid base







Side chair **CLR50** - 5 Star base

Side chair CLR60 - Solid Beech 4 leg frame

WORKING TOGETHER

The workplace is evolving in the way The Elegance booth creates a people work and the technology that we work with. Elegance bridges people to work, collaborate and the gaps with the demands of the breakaway from the formal desk workplace creating a space within space. a space.

unique and comfortable place for

Easily installed in to any environment, the high back structure creates an acoustic barrier that can help eliminate distractions from the surrounding areas, for an uninterrupted work space.



ELEGANCE

The simple crisp styling of the high back **Elegance** sofa group has been developed to respond to the growing demand for this type of seating in the workplace.



The range







Single seat ELG01

Double seat ELG02









Four seat booth ELG14



FOCUS BOOTH

The open office has delivered many benefits; however there is a need for privacy within the workplace environment. Focus Booths provide a defined space for individual focused work and spaces for team collaboration.

The space efficient geometric design also enhances the acoustic performance of the product.



The range







One person booth FCB01

Three person booth FCB03





Light work chair **CP50** - No arms

Light work chair **CP50A** - With arms

Two person booth FCB02



FREEWAY

In-line and bench



FBCS16-1

FBCCM

1 person desk - Standalone

Cable Basket FBBA16

MFC Desk

Cable Spine



Cable Basket FBDBA16

FBCCM

Cable Spine

2 person bench - Back to back MFC Desk FBCD16-2 Fabric Screens FBFU16

Fabric Screens FBFU16 Monitor Arm MON1 CONMP Pedestal



FBCD16-4

FBDBA16

FBCCM

2 person desk - In-line MFC Desk FBCS16-2 Cable Basket FBBA16 Cable Spine FBCCM

Fabric Screens FBFU16 Monitor Arm Pedestal

Monitor Arm

Pedestal

4 person bench - Back to back MFC Desk MON1 Cable Basket CONMP Cable Spine

MON1

CONMP

Fabric Screens FBFU16 Monitor Arm Pedestal

MON1

CONMP



Monitor Arm

Pedestal



3 person desk - In-line

MFC Desk FBCS16-3 Cable Basket FBBA16 FBCCM Cable Spine

Fabric Screens FBFU16 MFC Desk MON1 Cable Basket CONMP Cable Spine


6 person bench - Back to back

FBCD16-6

FBDBA16

FBCCM

Fabric Screens FBFU16 MON1 Monitor Arm Pedestal CONMP



FREEWAY

Electric Height adjustable in-line and bench

Fabric Screens

Monitor Arm

Pedestal



FBAE1608

FBACT16

FBAVCM

1 person desk - Standalone

MFC Desk

Cable Tray

Cable Riser



FBAEB1616

FBACT16

FBABVCM

2 person bench - Back to back MFC Desk

Cable Tray

Cable Riser

FBUS0416

MON1

CONMP

MON1

FBUS0416

MON1

CONMP

-		
	Fabric Screens	F
	Monitor Arm	

FBUSHA0616 MON1 CONMP Pedestal





2 person desk - In-line MFC Desk FBAE1608 Cable Tray FBACT16 FBAVCM Cable Riser Inline desk divider FBAEDLINK

Fabric Screens Monitor Arm Pedestal

4 person bench - Back to back MFC Desk FBUS0416 Cable Tray CONMP Cable Riser Inline desk divider FBAEBLINK

FBAEB1616 FBACT16 FBABVCM Pedestal





3 person desk - In-li	ne	
MFC Desk	FBAE1608	Fabric Screens
Cable Tray	FBACT16	Monitor Arm
Cable Riser	FBAVCM	Pedestal
Inline desk divider	FBAEDLINK	



6 person bench - Back to back MFC Desk FBAEB1616 Fabric Screens FBUSHA0616 Cable Tray FBACT16 Monitor Arm MON1 FBABVCM CONMP Cable Riser Pedestal Inline desk divider FBAEBLINK



FREEWAY

Tables



800 depth table FB1208MT 1200mm W FB1408MT 1400mm W FB1608MT 1600mm W FB1808MT 1800mm W



 1650 depth table

 FB1216MT
 1200mm W

 FB1416MT
 1400mm W

 FB1616MT
 1600mm W

 FB1816MT
 1800mm W



 1650 depth table

 FB2416MT
 2400 mm W

 FB2816MT
 2800 mm W

 FB3216MT
 3200 mm W

 FB3616MT
 3600 mm W



ASPEN





Rectangular Desk - Cantilever MFC Desk AS16 Fabric Screens S160

Monitor Arm MON1 Pedestal

CONMP

Rectangular Desk - Panel end MFC Desk ASP16 Monitor Arm MON1 CONMP Fabric Screens S160 Pedestal



ASSW16 S160

Monitor Arm

Pedestal

MON1

CONMP

Single Wave Desk - Cantilever

MFC Desk

Fabric Screens



Single Wave Desk - Panel end MFC Desk ASPW16 Fabric Screens S160 Pedestal

Monitor Arm MON1 CONMP



MFC Desk

Fabric Screens

Radial Desk - Canti	ilever		
MFC Desk	ASRS16	Monitor Arm	MON1
Fabric Screens	S160	Pedestal	CONMP



Radial Desk - Panel end ASPRS16 Monitor Arm MON1 S160 Pedestal CONMP

Storage



OPEN STORAGE







Bookcase ASBC8 - 1 Shelf supplied

Bookcase ASSU16 - 3 Shelves supplied

Bookcase ASSU20 - 4 Shelves supplied








Double door cupboard ASDR7 - No shelf supplied

Double door cupboard ASDR16 - 1 Shelf supplied

Double door cupboard ASDR20 - 1 Shelf supplied





Side opening tambour ASST7 - No shelf supplied

Side opening tambour ASST20 - 1 Shelf supplied

PEDESTALS







Mobile pedestal CONMP - 430W x 575D x 631H Mobile pedestal ASMP2 - 430W x 575D x 565H

Mobile pedestal ASMP3 - 430W x 575D x 565H





Desk high pedestal **CONDH6** - 430W x 600D x 730H Desk high pedestal **CONDH8** - 430W x 800D x 730H





Tall steel mobile METMP - 391W x 565D x 305H

Narrow steel mobile METNP -310W x 565D x 563H





UNIVERSAL UNITS





Open corner unit **CS6** - 600W x 600D x 730H

Tambour corner unit CST8 - 800W x 800D x 730H







Filing cabinet **4DFC** - 474W x 600D x 1365H







Side filer **SF10** - 1000W x 500D x 730H Pedestal storage top PCT8 - 430W x 800D x 425H *Does not include pedestal. To be used with CONDH8 or DH8 only. Desk high pedestal CONDH8 - 430W x 800D x 730H

GREAT DESIGN

LASTS FOREVER

We believe in design that improves the lives of our customers.

Design with a purpose.



FIELD INTERIORS LIMITED

6A Melbourn Street Royston Hertfordshire SG8 7BZ

T: 01763 243 347 E: sales@fieldinteriors.com

